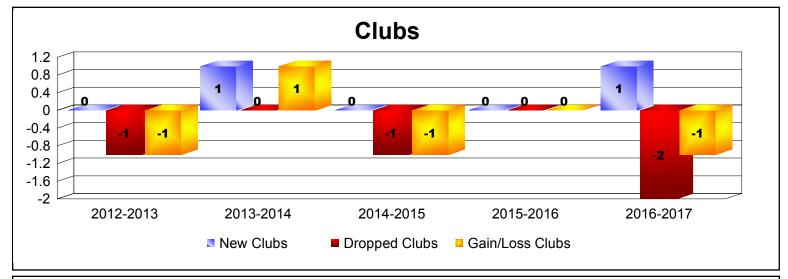
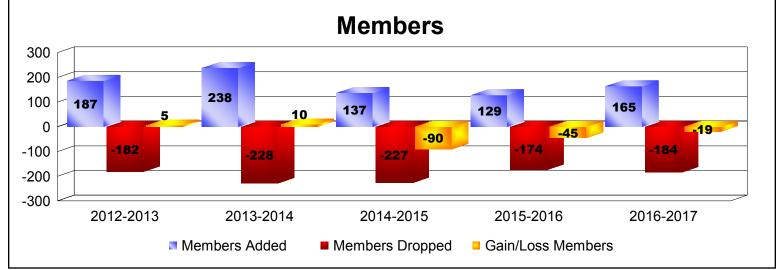
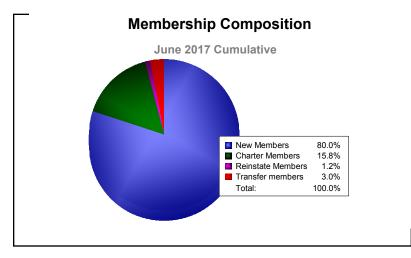
District 12 L

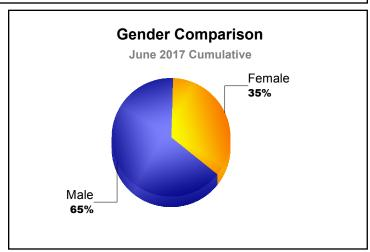
As of June 2017 Cumulative

Year	New Clubs	Dropped Clubs	Gain/ Loss Clubs	New Members	Charter Members	Reinstate Members	Transfer Members	Total Member Added	Total Members Dropped	Gain/ Loss Members
2012-2013	0	-1	-1	180	0	2	5	187	-182	5
2013-2014	1	0	1	182	45	7	4	238	-228	10
2014-2015	0	-1	-1	129	1	3	4	137	-227	-90
2015-2016	0	0	0	124	0	3	2	129	-174	-45
2016-2017	1	-2	-1	132	26	2	5	165	-184	-19
Average	0	-1	0	149	14	3	4	171	-199	-28









MBR0065 Page 1 of 1 7/21/2017 12:52:33PM